

**TATACARA PENGGUNA EZBIZ PENDAFTARAN
PERNIAGAAN BARU
(SKIM 1 OKU 1 PERNIAGAAN)**

Versi 4.1

20 Oktober 2022

CARA-CARA PERMOHONAN PENDAFTARAN SKIM 1 OKU 1 **PERNIAGAAN SSM MELALUI PORTAL EZBIZ ONLINE**

A. PENDAFTARAN PENGGUNA OKU

1. **Sign In** ke dalam portal ezbiz.ssm.com.my menggunakan **Username & Password** yang telah didaftarkan.
2. Klik bahagian **User Profile** pada menu utama. Kemudian, klik **OKU Registration**.



3. Masukkan "**OKU Card No.**", sila pilih "**OKU Category**";
4. Klik "**Choose File**" dan sila lampirkan Kad OKU sebagai dokumen sokongan. Kemudian, klik butang "**Upload Attachment**";
5. Tanda ✓ di ruangan yang disediakan untuk bersetuju; dan
6. Tekan "**Submit Application**".

A screenshot of the 'OKU Details' registration form. The form includes fields for 'Reference No.', 'Registration Status', 'OKU Card No.', and 'OKU Category'. The 'OKU Card No.' and 'OKU Category' fields are highlighted with a red box. Below these fields is a section titled 'Please Provide Supporting Document:' which contains a 'Select file' button, an 'Upload PDF File:' label, a 'Choose File' button, and a file name 'DC0002486_CERT (1).pdf'. The 'Upload Attachment' button is highlighted with a red box. At the bottom of the form, there is a checkbox with a checkmark and a confirmation statement. At the very bottom, there are two buttons: 'Submit Application' and 'Cancel', both highlighted with red boxes.

7. Status pendaftaran akan memaparkan "**Pending Approval**".
8. Sekiranya pegawai telah meluluskan permohonan untuk pendaftaran sebagai pengguna OKU, status pendaftaran akan dipaparkan sebagai "**Approved**";
9. Proses pendaftaran telah selesai dan pengguna layak mendaftar dan memperbaharui perniagaan menggunakan S1O1P.

OKU Details

Reference No.
OKU202012280001

Registration Status
APPROVED

Application Date
28/12/2020

Approval Date
28/12/2020

OKU Card No.
2355347

OKU Category
MENTAL

Download Attachment

Edit

Cancel

PERMOHONAN BERSTATUS "QUERY"

1. Permohonan akan dikueri jika lampiran tidak lengkap atau maklumat yang dimasukkan tidak tepat.
2. **Sign In** kembali ke dalam portal ezbiz.ssm.com.my menggunakan **Username & Password** yang telah didaftarkan.
3. Klik bahagian **User Profile** pada menu utama. Kemudian, klik **OKU Registration**.
4. Sila lihat bahagian "**SSM Officer Query**". Mohon untuk membalas dengan memasukkan jawapan berdasarkan kueri oleh pegawai di ruangan yang telah disediakan;
 - i) Klik "**Remove Attachment**" terlebih dahulu sebelum melampirkan salinan Kad OKU yang baru; atau
 - ii) Klik "**Edit**" sekiranya ingin mengubah maklumat OKU

5. Tanda ✓ di ruangan yang disediakan untuk bersetuju; dan
6. Tekan **"Re-submit Application"**.

OKU Details

Reference No.
OKU202012280001

Registration Status
QUERY

OKU Card No.*
2355347

OKU Category*
MENTAL

Please Provide Supporting Document:

Select file

Upload PDF File:*

Choose File No file chosen

Download Attachment Remove Attachment

SSM Officer Query
LAMPIRAN TIDAK JELAS, SILA LAMPIRKAN KAD OKU YANG LEBIH JELAS

My Query Answer

☒

I confirm that the fact and information stated in this document are true. It is an offence under section 12 (1)(d) of Registration of Business Act 1956 to dishonestly makes any statement or furnishes any information to the Registrar under the provisions of this Act or of rules made thereunder whether such statement is verbal or in writing, which is false in any material particular or by reason of the omission of any material particular and which he either knows or has reason to believe is false, commits an offence and shall on conviction be liable to a fine not exceeding RM50,000 or to imprisonment for a term not exceeding two years or to both.

Re-submit Application

Cancel

MEMBATALKAN PENDAFTARAN PENGGUNA OKU

1. Sekiranya ingin membatalkan pendaftaran sebagai pengguna OKU, tanda ✓ pada bahagian **"Tick to withdraw from OKU application incentive"**.
2. Isikan alasan untuk menarik diri daripada menjadi pengguna OKU;
3. Tekan **"Withdraw Application"**; dan
4. Pengguna tidak lagi layak mendaftar dan memperbaharui perniagaan menggunakan insentif S1O1P.

The screenshot shows a web form titled "Please Provide Supporting Document:". It contains a section for uploading a PDF file, with a "Select file" label, an "Upload PDF File:" label, a "Choose File" button, and a "No file chosen" text. Below this are "Download Attachment" and "Remove Attachment" buttons. A checkbox labeled "✓ Tick to withdraw from OKU application incentive" is checked. Below the checkbox is a text area labeled "Pls keyin reason for the withdraw" with a red border. At the bottom right is a red button labeled "WITHDRAW APPLICATION", and at the bottom left is a blue button labeled "Cancel".

Please Provide Supporting Document:

Select file
Upload PDF File: *

Choose File No file chosen

Download Attachment Remove Attachment

☒ Tick to withdraw from OKU application incentive

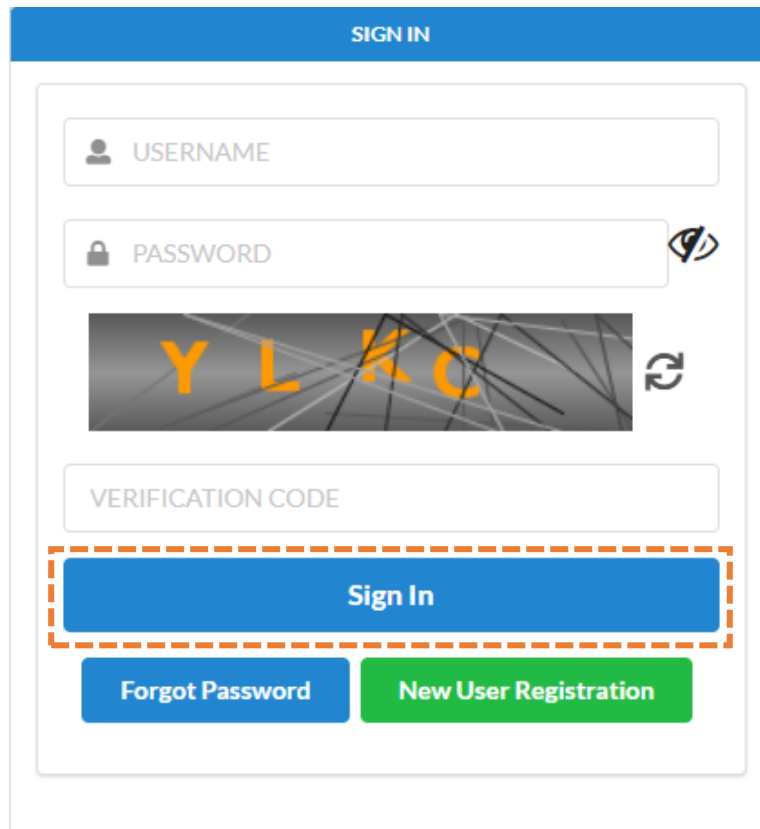
Pls keyin reason for the withdraw

WITHDRAW APPLICATION

Cancel

B. CARA MENGEMUKAKAN PERMOHONAN PENDAFTARAN PERNIAGAAN BARU

1. Layari portal ezbiz.ssm.com.my:
 - (a) Masukkan **"USERNAME"**
 - (b) Masukkan **"PASSWORD"** – boleh klik ikon mata jika ingin lihat **"password"** yang ditaip
 - (c) Masukkan **"VERIFICATION CODE"**
 - (d) Klik **"Sign In"**



SIGN IN

USERNAME

PASSWORD

Y L K C

VERIFICATION CODE

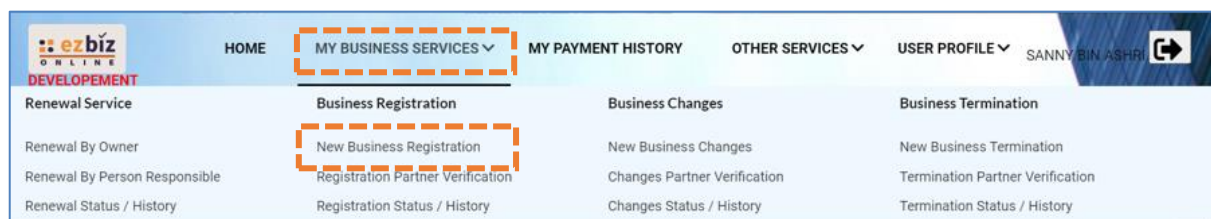
Sign In

Forgot Password

New User Registration

2. Klik **"My Business Services"**

- (a) Klik **"New Business Registration"**



3. "Main Information"

- (a) Sila pilih "**Name Type**" sama ada:
 - i. "**Trade Name**"- Menggunakan Nama Tred.
 - ii. "**Personal Name**" - Menggunakan nama sendiri seperti dalam Kad Pengenalan (MyKad/MyPR)
- (b) Masukkan "**Business Start Date**"
- (c) Masukkan "**Partnership Agreement Date**" (jika ada)
- (d) Pada bahagian "**Incentive**", sila pilih "**Skim 1 OKU 1 Perniagaan (S1O1P)**"
- (e) Sila pilih "**Registration Period**" dengan membuat pilihan bermula 1 tahun hingga 5 tahun. Pengecualian bayaran adalah untuk **tahun pertama sahaja**.
- (f) Pada bahagian "**Business Info**", pilih "**Yes**" untuk membeli maklumat perniagaan (Business Info). Bayaran sebanyak **RM10.00** akan dikenakan.
- (g) Status akan menunjukkan "**DATA ENTRY**"

Main Information

Name Type*

--Please Select--

Business Name*

For Nurseries/Taska, Care Centre/Pusat Jagaan, Kindergarten/Tadika, Tuition Centre/Pusat Tuisyen, Enrichment Centre/Pusat Perkembangan, School/Sekolah must proceed to the nearest SSM counter.
Guidelines for Business Name Application

Tahukah anda, Pendaftaran SSM BizTrust adalah PERCUMA sehingga 31 MAC 2019
Sila layari <https://biztrust.ssm.com.my> untuk pendaftaran

Business Start Date*

01-Mar-2022

Partnership Agreement Date
(if applicable)

Incentive
(Usahawan B40 / Pelajar IPT / OKU)

Not Applicable

--Please Select--

Not Applicable

Skim 1 OKU 1 Perniagaan (S1O1P)

Skim Pendaftaran Perniagaan Prihatin (SPPP) SSM

1 Year

Business Info

YES

4. Sila pilih:

- (a) **"Has Branch(es)?"** – Pilih klik **"YES"** jika ada cawangan. Pilih **"NO"** jika tiada cawangan.
- (b) **"Is Online Seller?"** – Pilih klik **"YES"** jika perniagaan secara atas talian. Pilih klik **"NO"** jika tidak berkenaan.

Has Branch(es) ?*

--Please Select--

Is Online Seller ?

--Please Select--

5. **"Business Address" dan "Mailing Address"**

- (a) Masukkan bahagian yang bertanda *
- (b) Klik POSKOD terlebih dahulu, senarai **"TOWN"** akan keluar
- (c) Jika **"Mailing Address"** sama dengan **"Business Address"** tekan **"Copy From Business Address"**
- (d) Tekan butang **"Next"**

Business Address	Mailing Address
<div>Copy From Profile Address</div> <div>Business Address*</div> <div></div> <div></div> <div></div> <div>Postcode* Town*</div> <div></div> <div>--Fill in Postcode First--</div> <div>State</div> <div></div> <div>Tel No Mobile No*</div> <div></div> <div></div> <div>Email</div> <div></div>	<div>Copy From Business Address</div> <div>Address*</div> <div></div> <div></div> <div></div> <div>Postcode* Town*</div> <div></div> <div>--Fill in Postcode First--</div> <div>State*</div> <div></div> <div>Tel No Mobile No</div> <div></div> <div></div> <div>Email</div> <div></div>

Next

6. **"Branches Information"** (hanya terpapar jika pilih **"YES"**)

- (a) Masukkan bahagian yang bertanda *
- (b) Klik **"Add/Update Branch"**.
- (c) Sebarang pertambahan cawangan akan dikenakan bayaran RM5.00 setahun untuk satu cawangan
- (d) Tekan butang **"Next"**

Branches Information *(if applicable)

Notes:
1. Address for branches should not be the same with principal business address
2. Address for each branches should not be the same.
3. P.O. Box is not allowed.

Address *

NO. 88 JALAN 88

TAMAN 88

Postcode* 53000 **Town** KUALA LUMPUR

State* W.P KUALA LUMPUR

Branch URL (Website, FB, etc)

Add/Update Branch

Branch No	Address	Action
Showing 0 to 0 of 0		

Previous

Next

7. **"Business Information"**

- (a) Nyatakan jenis perniagaan di ruangan **"Business Description"**
- (b) Kemudian, klik **"Add Business Code"**

Business Information

Types Of Business (Example: Retail Sale Of Food Products, Electrical Installation And Wholesale Of Clothing)*

MAKANAN DAN MINUMAN, PAKAIAN

You have 1472 characters remaining for your description.

Add Business Code

Please add at least one business code.

No	Business Code	Description	Action
Showing 0 to 0 of 0			

Previous

Next

- (c) Isikan jenis perniagaan dalam kotak **"Keyword"** dan klik **"Search"**
- (d) Pilih **"Business Code"** yang berkaitan sekurang-kurangnya 1 pilihan dan klik **"Add Selected Code"**

Registration Period: 1 Year

Business Info: YES

Status: DATA ENTRY

Business Information: Types Of Business: MAKANAN DAN

You have 1500 choices

Add Business Code

* Please add at least 1 business code

Modal Window:

Keyword: MAKANAN

Buttons: Search, Add Selected Code

Business Code	Description	Action
03218	OPERASI LADANG TERNAKAN CACING LAUT UNTUK MAKANAN IKAN (OPERATION OF MARINE WORM FARMS FOR FISH FEED)	<input type="checkbox"/>
10203	PENGELUARAN MAKANAN BERASASKAN IKAN UNTUK MANUSIA ATAU HAIWAN (PRODUCTION OF FISH MEALS FOR HUMAN CONSUMPTION OR ANIMAL FEED)	<input type="checkbox"/>
10301	PENBUATAN PRODUK MAKANAN BUAH-BUAHAN DAN SAYUR-SAYURAN (MANUFACTURE OF FRUITS AND VEGETABLES FOOD PRODUCTS)	<input checked="" type="checkbox"/>
10750	PENBUATAN MAKANAN DAN HIDANGAN TERSEDIA (MANUFACTURE OF PREPARED MEALS AND DISHES)	<input type="checkbox"/>
10799	PENBUATAN PRODUK MAKANAN LAIN T.T.T.L.	<input type="checkbox"/>

Showing 0 to 0 of 0

Buttons: Previous, Next

- (e) Setelah selesai, Tekan butang **"Next"**

8. "Owner Information"

- (a) Klik ikon di **"Action"** untuk menyemak atau mengemaskini maklumat pemilik.

Owners Information

MyKad No: Add Partner

No	Name	Id No	Verification Status	Action
1	MOHD SYAHMI BIN MAD YASIR		VERIFIED	

Showing 1 to 1 of 1

Buttons: Previous, Next

- (b) Bahagian pemilik akan terpapar secara automatik kerana pemilik telah membuat verifikasi sebelum membuat permohonan.

- (c) Selepas kemaskini maklumat, sila tekan **"update"** manakala jika tiada perubahan maklumat sila tekan **"close"**
- (d) Tekan butang **'Next'**.

The screenshot shows a web application interface. On the left, there's a sidebar with sections: 'Registration Period*' (1 Year), 'Business Info' (YES), 'Status' (DATA ENTRY), 'Owners Information', and 'MyKad No*'. The main area displays a modal window for updating information. The modal contains fields for: Name (MOHD SYAHMI BIN MAD YASIR), IC No, Color (Blue), Date of Birth, Gender (MALE), Race (MELAYU), Others Race, Nationality (MALAYSIAN), Original Country, Address* (MENARA SSM), Postcode* (53000), Town* (KUALA LUMPUR), State* (W.P KUALA LUMPUR), Tel. No., and Mobile. No.*. At the bottom right of the modal is a 'WICKET AJAX DEBUG' button. To the right of the modal, there's an 'Action' button with a pencil icon and a 'Next' button.

9. "Fee & Declaration"

- (a) Semak bahagian bayaran dan tandakan ✓ di bahagian Deklarasi.
- (b) Klik **"Preview"** untuk membuat semakan permohonan.

Fees & Declaration			
Item	Amount	Unit	Total (RM)
Registration of Business	60.00	1 Year(s)	60.00
Branches	0.00	1 Year(s)	0.00
Business Info	10.00	1	10.00
Incentive (Skim 1 OKU 1 Perniagaan (S101P))			
Registration of Business	-60.00	1 Year(s)	-60.00
Total Amount			10.00

☐ confirm that the fact and information stated in this document are true. It is an offence under section 12 (1)(d) of Registration of Business Act 1956 to dishonestly makes any statement or furnishes any information to the Registrar under the provisions of this Act or of rules made thereunder whether such statement is verbal or in writing, which is false in any material particular or by reason of the omission of any material particular and which he either knows or has reason to believe is false, commits an offence and shall on conviction be liable to a fine not exceeding RM50,000 or to imprisonment for a term not exceeding two years or to both.

Previous

Preview

10. Resit dan Pembayaran

(a) Klik **Submit Payment**

Fees & Declaration

Edit Back

Submit Payment

(b) Resit akan dikeluarkan dan selesai.

INVOICE


SURUHANJAYA SYARIKAT MALAYSIA
COMPANIES COMMISSION OF MALAYSIA

Suruhanjaya Syarikat Malaysia (SSM)
Menara SSM@Sentral
No 7, Jalan Stesen Sentral 5
Kuala Lumpur Sentral
50623 Kuala Lumpur
Tel : 03-2299 4400

SRI PAHANG
970707105776
10A JALAN 10B
TAMAN SEPELUH
56100 KUALA LUMPUR
WILAYAH PERSEKUTUAN KUALA LUMPUR

Receipt No : EB20220302000001
Reference No. : EB-A2022030200001
Approval Code :
Payment Mode : INCENTIVE
Transaction ID : EZ2022030200001
Payment Date : 02/03/2022 03:36:04 PM


* E B 2 0 2 2 0 3 0 2 0 0 0 0 1 *

NO.	DESCRIPTION	AMOUNT (RM)
1	REGISTRATION OF BUSINESS (TRADE NAME) DONBASS GLOBAL	60.00
2	INCENTIVE FOR OKU REGISTRATION OF BUSINESS	-60.00
Total		0.00
Amount Received		0.00
Change		0.00

PRINT

Nota:

- Bayaran perlu dibuat secara online dengan klik butang **"Pay Online"** jika terdapat bayaran untuk permohonan S101P kerana telah memilih untuk membeli maklumat perniagaan (business info) atau terdapat cawangan yang ingin didaftarkan sebelum resit akan dikeluarkan.

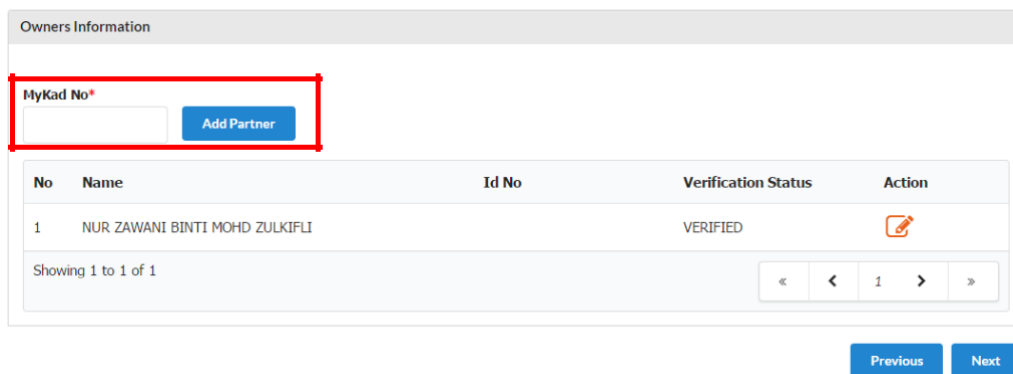
CARA-CARA MENAMBAH RAKAN KONGSI

Untuk Skim 1 OKU 1 Perniagaan, sila pastikan rakan kongsi adalah dari golongan yang layak untuk skim ini, iaitu pengguna Ezbiz yang berdaftar sebagai OKU dan tidak memiliki perniagaan yang aktif.

Jika rakan kongsi bukan dari golongan yang dinyatakan, permohonan tidak layak untuk didaftarkan di bawah skim ini.

1. "Owner Information"

- (a) Masukkan no. kad pengenalan di ruangan bertanda *
- (b) Klik "Add Partner"



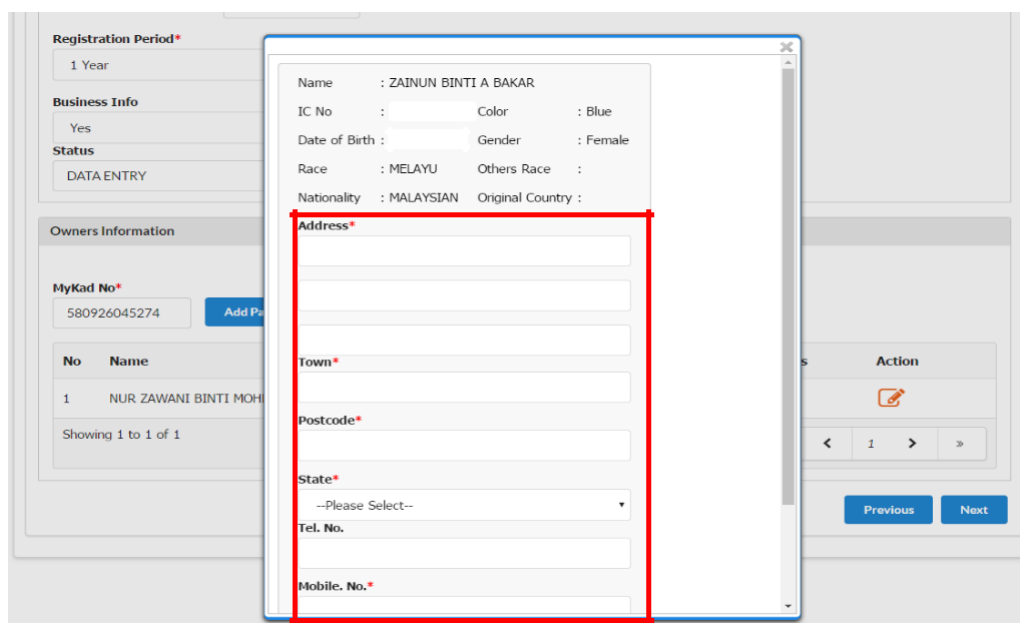
No	Name	Id No	Verification Status	Action
1	NUR ZAWANI BINTI MOHD ZULKIFLI		VERIFIED	

Showing 1 to 1 of 1

« < 1 > »

Previous Next

- (c) Paparan maklumat rakan kongsi yang ditambah akan terpapar
- (d) Sila isi alamat rakan kongsi



Registration Period*
1 Year

Business Info
Yes

Status
DATA ENTRY

Owners Information

MyKad No*
580926045274

Add Partner

No	Name
1	NUR ZAWANI BINTI MOHD

Showing 1 to 1 of 1

Previous Next

(e) Klik **"Update Owners"**

Registration Period*
1 Year

Business Info
Yes
Status
DATA ENTRY

Owners Information

MyKad No*
580926045274 Add Partner

No Name
1 NUR ZAWANI BINTI MOH
Showing 1 to 1 of 1

Nationality : MALAYSIAN Original Country :
Address*
AA
Town*
BB
Postcode*
68000
State*
SELANGOR
Tel. No.
Mobile. No.*
045887458
Verification Status
PENDING UPDATE ADDRESS
Update Owners Close

Action
< 1 > >>
Previous Next

2. Maklumat rakan kongsi yang ditambah akan **menjadi "PENDING VERIFICATION"**

Owners Information

MyKad No*
580926045274 Add Partner

No	Name	Id No	Verification Status	Action
1	NUR ZAWANI BINTI MOHD ZULKIFLI		VERIFIED	
2	ZAINUN BINTI A BAKAR		PENDING VERIFICATION	

Showing 1 to 2 of 2
<< < 1 > >>
Previous Next

3. Pemohon tidak boleh **"Submit Payment"** selagi rakan kongsi yang ditambah belum membuat verifikasi.

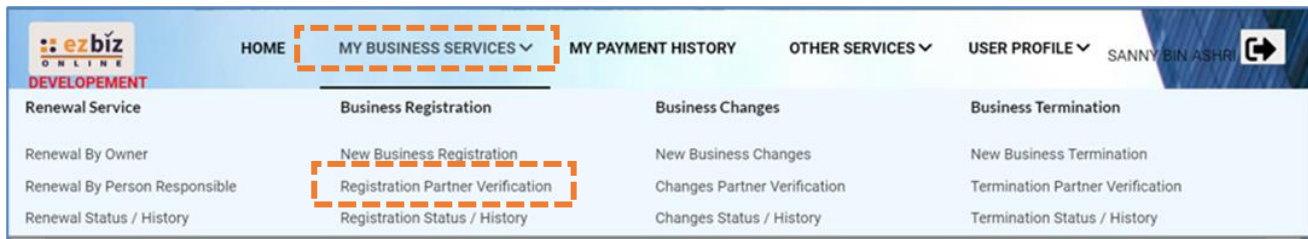
All Error must be fix before submit for payment.
• Partner ZAINUN BINTI A BAKAR must verify this form first before submission.

Previous Submit Payment

CARA-CARA MEMBUAT PENGESAHAN RAKAN KONGSI ("PARTNER VERIFICATION")

1. Klik "My Business Services"

(a) Klik "Registration Partner Verification"





2. Maklumat perniagaan yang dimohon akan dipaparkan

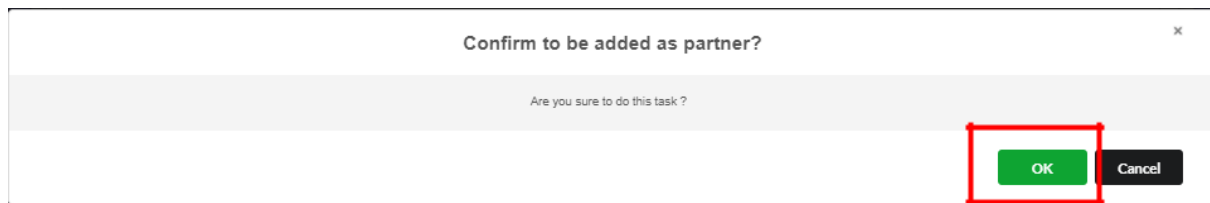
(a) Klik butang

3. Klik "Next" sehingga ke bahagian "Owner Information"

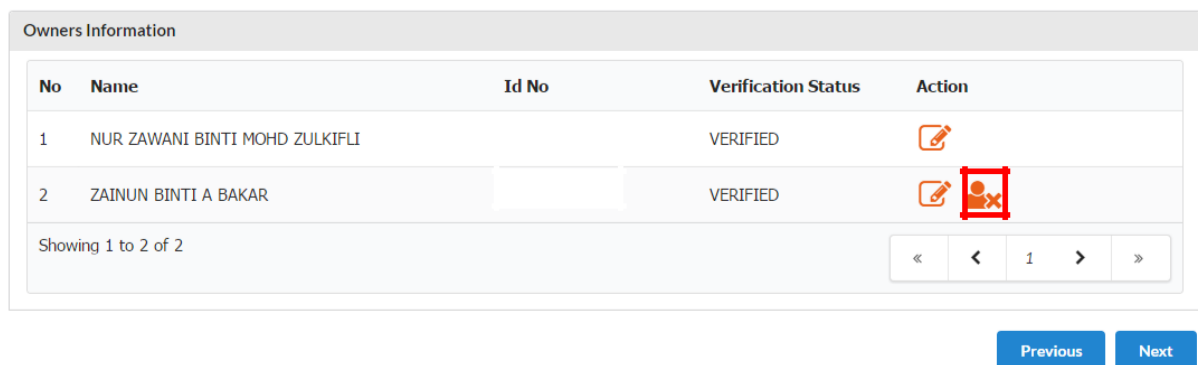
(a) Klik ikon

Owner Information				
No	Name	IC No	Verification Status	Action
1	IYLIAA FAHMI BIN ISHAK NO. 2 LORONG BENDERA MUDA, TAMAN BUKIT BENDERA 28400 MENTAKAB PAHANG	840618146485	VERIFIED	
2	IRIS BINTI IYLIAA NO. 43 JALAN PERTANIAN TAMAN UNIVERSITI 81300 JOHOR BAHRU JOHOR	040404144004	PENDING VERIFICATION	
Showing 1 to 2 of 2				

(b) **“Pop up box”** akan keluar dan klik **“OK”**



4. Rakan kongsi yang ditambah boleh klik ikon **“X”** di bahagian **“Action”** jika ingin batalkan sebagai rakan kongsi



5. Pemohon akan menerima emel notifikasi bahawa rakan kongsi yang hendak ditambah bersetuju untuk menjadi rakan kongsi perniagaan.

SUBJECT: EZBIZ ONLINE |ACCEPT PARTNER OF BUSINESS REGISTRATION APPLICATION FOR (EB-A2016080400004:QZZ TRADING)

EzBiz Administrator <ezbizadmin@ssm.com.my>

Sent: Thu 4/8/2016 11:31 AM

To: Nur Zawani Mohd Zulkifli (RSD)

Dear Sir/Madam,

This is to inform that ZAINUN BINTI A BAKAR **ACCEPTED** your request as business partner.

Reference No: EB-A2016080400004

Business Name: QZZ TRADING

Should you have any queries or require any further information please contact us at 603-7721 4000.

Thank you for using our services.

6. Pemohon boleh menyemak semula dengan log in portal EZBIZ Online
 - (a) Rakan kongsi yang ditambah bertukar status **"VERIFIED"**
 - (b) Jika pemohon ingin membatalkan kemasukan rakan kongsi baru **"klik"** ikon **"padam"** di ruangan **"Action"**.

Owners Information

MyKad No* [Add Partner](#)

No	Name	Id No	Verification Status	Action
1	NUR ZAWANI BINTI MOHD ZULKIFLI	88070706	VERIFIED	
2	ZAINUN BINTI A BAKAR	5809260	VERIFIED	

Showing 1 to 2 of 2

« < 1 > »

[Previous](#) [Next](#)

CARA "DISCARD" TRANSAKSI SEBELUM HANTAR PERMOHONAN

1. Pergi ke menu dan klik **'My Business Services'**

- (a) Klik **"Registration Status / History"**

ezbiz ONLINE DEVELOPMENT

HOME **MY BUSINESS SERVICES** MY PAYMENT HISTORY OTHER SERVICES USER PROFILE SANNY BIN ASHRI

Renewal Service	Business Registration	Business Changes	Business Termination
Renewal By Owner	New Business Registration	New Business Changes	New Business Termination
Renewal By Person Responsible	Registration Partner Verification	Changes Partner Verification	Termination Partner Verification
Renewal Status / History	Registration Status / History	Changes Status / History	Termination Status / History

2. Pergi ke menu **"Draft"**

- (a) Pilih transaksi dan klik butang **"Action"**

Draft In Process Query Approved/Reject Cancel Incentive

Ref. Noss	Business Name	Status	Update Date	Action
EB-A2021031900001	ZAWANAH BRILLIANT ENTERPRISE	Data Entry	13/10/2021 10:49:23 AM	

3. Status **"Data Entry"**.

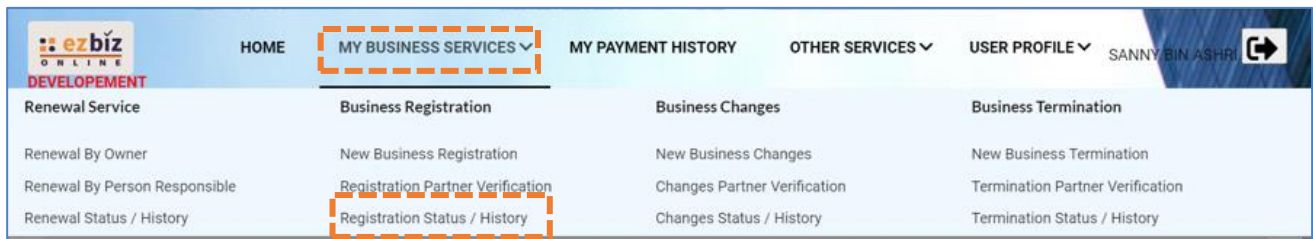
- (a) Skrol ke bawah, klik **"Discard Application"**

[Discard Application](#) [Next](#)

C. SEMAKAN STATUS PERMOHONAN SKIM 1 OKU 1 PERNIAGAAN

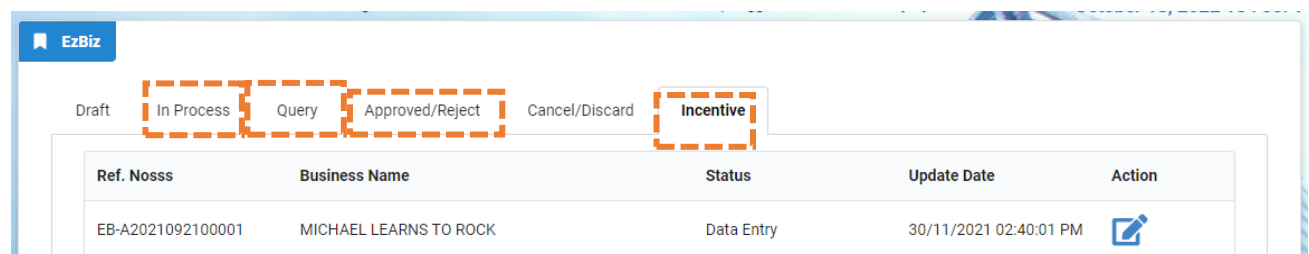
1. Klik **"My Business Services"**

(a) Klik **"Registration Status / History"**



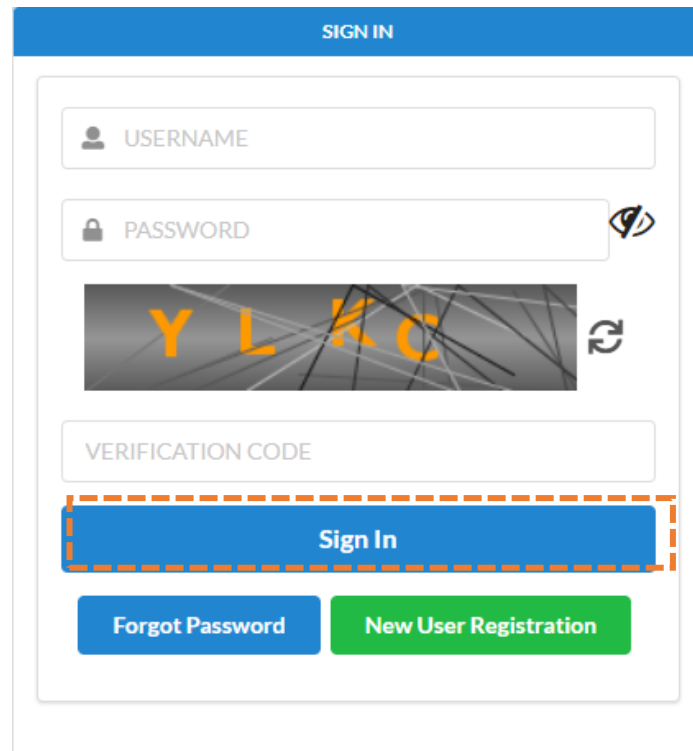
2. Semakan status permohonan pada tab:

- (a) Tab **"In Process"** – Permohonan masih dalam proses untuk semakan pendaftaran baharu.
- (b) Tab **"Query"** – Permohonan dikuiri perlu dikemaskini diruang berkaitan dan dijawab kuiri tersebut. Klik button action untuk menjawab kuiri tersebut. Selepas mengemaskini dan jawab kuiri, sila hantar semula untuk permohonan diproses.
- (c) Tab **"Approved/Reject"** – Permohonan diluluskan dan perlu download sijil/maklumat perniagaan dalam tempoh 14 hari dari tarikh kelulusan.



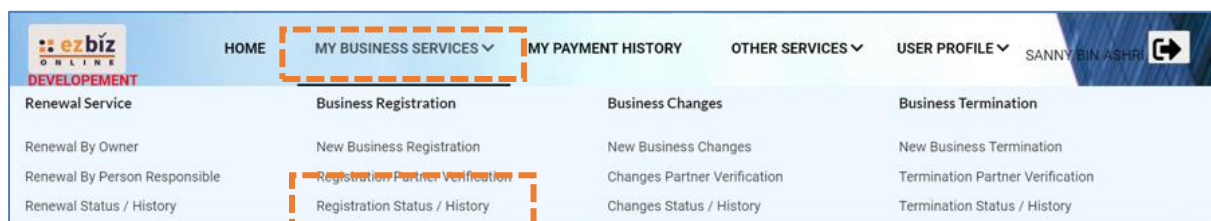
CARA MUAT TURUN SIJIL DAN MAKLUMAT PERNIAGAAN

1. Layari portal ezbiz.ssm.com.my
 - (a) Masukkan **"USERNAME"**
 - (b) Masukkan **"PASSWORD"** – boleh klik ikon mata jika ingin lihat kata laluan yang telah ditaip.
 - (c) Masukkan **"VERIFICATION CODE"** dan,
 - (d) Klik **"Sign In"**




2. Pergi ke menu dan klik **"My Business Services"**

- (a) Klik **"Registration Status / History"**





3. Klik Tab **"Approved/Reject"** dan klik butang **"Action"** 

Pengaktifan ID Ezbiz Online boleh dilaksanakan melalui panggilan video.  **October 18, 2022 13 : 38**

EzBiz

Draft In Process Query **Approved/Reject** Cancel/Discard Incentive

Ref. Noss	Business Name	Status	Update Date	Action
EB-A2022092000001	GIG PARTY BUSINESS	Approved	20/09/2022 11:42:44 AM	
EB-A2019091300001	YAKTER TRADING	Approved	20/09/2022 11:40:30 AM	

4. Sistem akan memaparkan maklumat permohonan yang telah diluluskan. Klik **"Download Certificate"** dan **"Download Business Info"**

[Download Borang A](#) [Download Certificate](#) [Download Business Info](#) [Buy CTC Certificate](#)

Should you have any queries or require any further information please contact us at 603-7721 4000 or email at enquiry@ssm.com.my

IS YOUR TRADEMARK REGISTERED YET?

READ ON FOR MORE INFORMATION ON THE BENEFITS AND REGISTRATION PROCESS [HERE](#).

Nota:

- Butang **"Download Business Info"** hanya wujud jika pembelian maklumat dibuat sewaktu membuat permohonan.

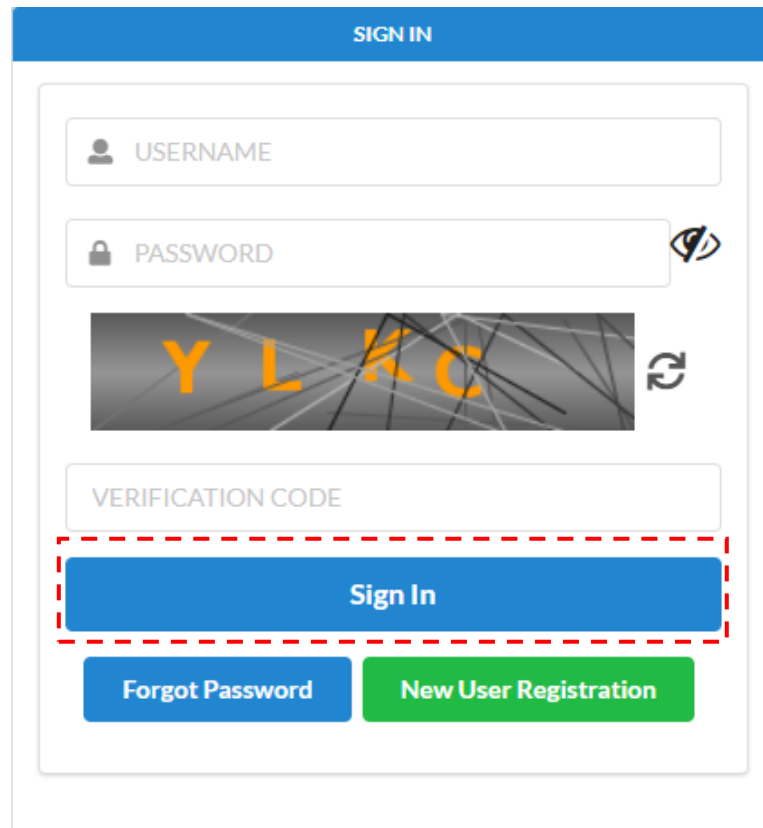
TATACARA PENGGUNA EZBIZ PEMBAHARUAN PERAKUAN PENDAFTARAN PERNIAGAAN (S1O1P)

Versi 5.0


20 Oktober 2022



CARA PERMOHONAN PENDAFTARAN PEMBAHARUAN PERAKUAN PENDAFTARAN DI EZBIZ ONLINE

1. Layari portal ezbiz.ssm.com.my
 - (a) Masukkan "**USERNAME**"
 - (b) Masukkan "**PASSWORD**" – boleh klik ikon mata jika ingin lihat kata laluan yang telah ditaip.
 - (c) Masukkan "**VERIFICATION CODE**" dan,
 - (d) Klik "**Sign In**"



SIGN IN



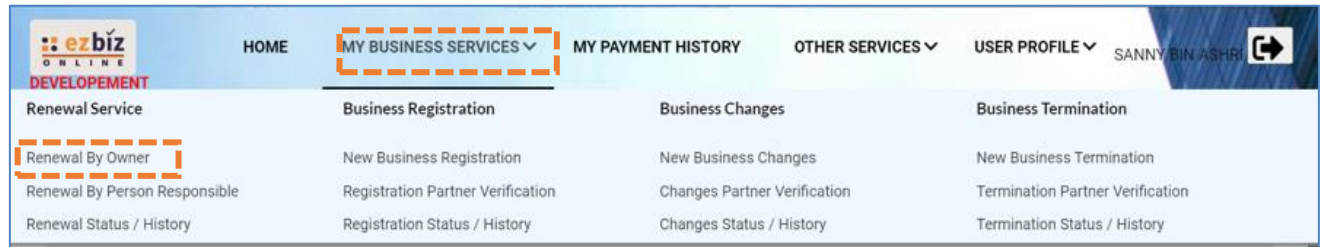
 

Sign In



Forgot Password **New User Registration**

2. Pembaharuan Perakuan Pendaftaran Perniagaan Milik Sendiri

(a) Klik pada 'My Business Services' dan klik 'Renewal by Owner'.



(b) Sila pilih perniagaan dalam senarai dan klik butang .

Own Business Renewal			
Business No	Business Name	Expiry Date	Action
003054278-M	ASOKA SUCCESS TRADING	2022-11-30	
003054283-T	BOB TERAJU ENTERPRISE	2021-12-23	

(c) Pada bahagian **Incentive**, pilih **Skim 1 OKU 1 Perniagaan (S1O1P)**.

(d) Pada bahagian **Business Info**, pilih **YES**, jika ingin membeli maklumat perniagaan atau **NO**, jika tidak ingin membeli.

(e) Bahagian **No. of Years**, pilih **1 Year** (hanya dibenarkan untuk 1 tahun jika menggunakan insentif ini).

(f) Tick Deklarasi.

(g) Tekan butang "**Proceed to Payment**" untuk proses pembayaran

Renewal Detail

Business Information

Transaction Code		
Business No	Business Name	Business Type
003054278-M	ASOKA SUCCESS TRADING	Trade Name
Total Branch	Status	New Expiry Date
1	Data Entry	

Renewal Form

Incentive

Not Applicable
--Please Select--
Not Applicable
Skim 1 OKU 1 Perniagaan (S101P)

30/11/2022
RM 0.00
☐ *tick this if you want to pay
Compound for the offence of continuing to carry on business after the period of registration has expired under section 12(1)(b) Registration of Business Act 1956.
YES

No of Years
☒ 1 Year
☐ 2 Year
☐ 3 Year
☐ 4 Year
☐ 5 Year
Incentive Discount (RM)
0
Total Amount (RM)
75.00

☐ I confirm that the fact and information stated in this document are true. It is an offence under section 12 (1)(d) of Registration of Business Act 1956 to dishonestly makes any statement or furnishes any information to the Registrar under the provisions of this Act or of rules made thereunder whether such statement is verbal or in writing, which is false in any material particular or by reason of the omission of any material particular and which he either knows or has reason to believe is false, commits an offence and shall on conviction be liable to a fine not exceeding RM50,000 or to imprisonment for a term not exceeding two years or to both.

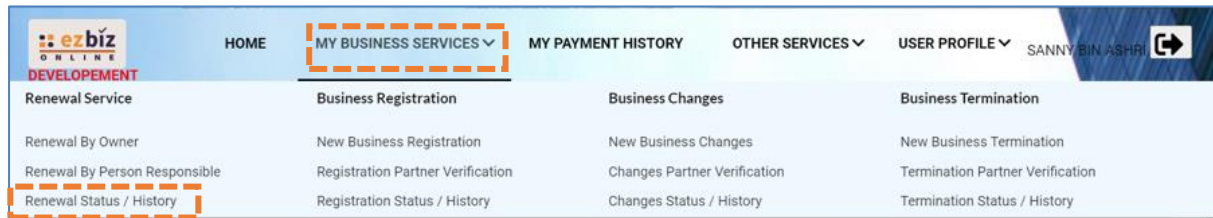
Proceed to Payment
Back

MAKLUMAN TAMBAHAN*


- 1) Insentif ini hanyalah terpakai untuk 1 perniagaan sahaja.
- 2) Jika pemohon memiliki lebih daripada 1 perniagaan, hanya perniagaan yang aktif dan pernah menggunakan insentif ini sahaja yang layak diteruskan menggunakan insentif ini.
- 3) Sila pastikan individu yang ingin menikmati skim ini telah mendaftar sebagai pengguna OKU di portal ezbiz. Sila ke **"HOME PAGE"** dan klik **"USER MANUAL, BUSINESS REGISTRATION (S101P)"** untuk muat turun Tatacara Pengguna Ezbiz Pendaftaran Perniagaan Baru (S101P).
- 4) Sila pastikan pembaharuan perniagaan dilakukan dalam tempoh 30 hari dari tarikh luput perniagaan.



3. Cara Memuat Turun Sijil Perakuan Pendaftaran Perniagaan dan Maklumat Perniagaan (Sekiranya beli)

(a) Klik pada “My Business Services” dan klik “Renewal Status / History”



(b) Senarai Pembaharuan Perniagaan yang dilakukan akan terpapar

(c) Klik pada butang 

Own Business Renewal			
Business No	Business Name	Expiry Date	Action
003054278-M	ASOKA SUCCESS TRADING	2022-11-30	
003054283-T	BOB TERAJU ENTERPRISE	2021-12-23	

(d) Skroll hingga ke bawah dan tekan butang yang disediakan



Nota:

- Butang “**Download Business Info**” hanya akan ada jika pembelian maklumat dibuat sewaktu membuat bayaran.